

Specialist Seating Solutions a prism**healthcare** company



ProForm Position



About Repose

At Repose Furniture, we have been designing and manufacturing bespoke healthcare and recliner chairs since 1999. We believe that you shouldn't have to compromise on quality to get a made-to-measure seating solution, which is why all of our products are handmade by trained craftspeople, right here in the UK. As a part of the Prism Healthcare group, we strive to improve the quality of life of people with health and mobility conditions by providing solutions that offer choice, value for money, and help to make care easier.

ProForm Position

The ProForm Position has been designed to offer users postural support and pressure care in a simple, but multi-adjustable seating solution. Changing user requirements and the need for long term sustainability across a number of environments has been a key part of the Position's design. The ability to adjust, replace and reuse, along with clinical

features means that ProForm Position delivers excellent long term user and clinical benefits.

Position benefits from a number of easily adjustable settings and cushion options to enable it to be configured correctly by the care team for different, and changing, user clinical and comfort needs.

Made and tested in the UK to the highest standards, with easily replaceable and readily available parts means that the Position should offer an excellent long term investment meeting the changing needs of users and care providers.

Featured fabrics: Outer in Black vinyl with a black vapour permeable multi-way stretch inner.

ProForm Position

Key Features

- Ease of Adjustability
- Seat Depth (15"-20")
- Seat Width (16"-22")
- Tilt in Space 0° 35° (-5° 30°) angle
- Independent back recline 90° - 135°
- Extending and Articulating leg rest / support
- Manual and Electric options
- Breathable, waterproof seating surface
- 4 pressure relief cushion options
- Full range of accessories
- Multiple colour combinations
- Waterfall and Lateral back options
- Safe working load 160kg

Seat depth

Using the plungers at the back of the chair, the back can be moved backwards or forwards, changing the seat depth of the chair.

Independent backrest recline

The backrest can move independently to the leg rest and reclines up to 45° from the upright position, allowing optimal support and comfort.

Angle adjustable arms

The arms of the chair can be angled inwards towards the client or outwards away from the client to accommodate windsweeping in patients.



Depth adjustable arms

The arm pads can also be moved forwards and backwards, so that once the seat depth is adjusted, the arms can be moved along with it to provide the appropriate support.

Seat width

The arms pads can be moved side to side, meaning the seat depth can be adjusted to suit the current user.

Independent leg rest elevation

The leg rest can be elevated up to 60° from its original position, creating a wider range of positions to ensure comfort for the user.

Height and angle adjustable footplate

Both the height and angle of the footplate can be customised to the needs of the client.



Available Accessories and Cushions



Foam Footpad, available in

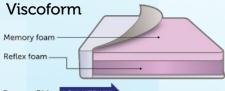
1", 2" and 3"



2 Point Hip Belt

4 Point Chest Harness

The ProForm Position comes with our interchangeable seat cushions. Purchase one or more cushions to support the different needs of individuals who may use this chair. With all these seat cushions, we recommend a fabric with four way stretch properties to aid the reduction of friction and sheer.

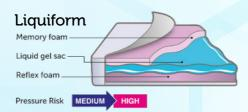


Pressure Risk LOW MEDIUM

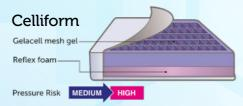
Viscoform - a cushion with a top layer of memory foam to allow immersion into the cushion, giving stability and a large surface area to reduce pressure levels.



Coolform - uses the latest silicone gel technology to give pressure relief as the gel conforms to the shape of your body and reacts to your body temperature.



Liquiform - a cushion with a fluid liquid gel in a soft silicone cover which provides a high level of pressure relief.



Celliform - uses our unique Gelacell matrix which distributes pressure and promotes air flow keeping the chair fresher and cooler.

Technical Specifications

All dimensions are in millimetres unless otherwise stated

Position Comfort				
Dimensions				
Α	Overall H	eight	1320mm	
В	Back Height		720mm	
С	Seat Height		620mm (495mm to Top of Seat Board)	
D	Armrest Height		178mm	
E	Seat to Footplate Length		480mm – 610mm	
F	Seat Length		355mm – 508mm	
G	Seat Width		400mm – 534mm	
Н	Back Recline		90° - 135°	
I	Leg Rest		90° - 150° (-25° - 140°)	
J	TIS Angle		0° - 35° (-5° - 30°)	
К	Max Footprint Length		1090mm	
L	Max Footprint Width		864mm	
СН	Turning Circle	Fully Upright Position	1180mm	
		Fully Reclined Position	2100mm	
-	Front and Rear Castors Size		100mm	
-	Ground Clearance		141mm	

- Ground Clearance	14111111			
Position Specifications				
Weights				
Safe Working Load	160kg			
Approx. Full Product Weight	68kg			
Approx. Full Product Package Weigh	nt 94kg)			
Charging Specification				
Battery Type	Lithium Lon – BA22 Battery – 1 per chair			
Output Voltage	24V			
Capacity	2.9Ah			
Duty Cycle	10%, 2 minutes continuous use followed by 18 minutes idle			
Protection Class (IP Rating)				

The diagram(s) above include the relevant dimensions of the chair, see the table for

Fabrics

Charger/Actuators

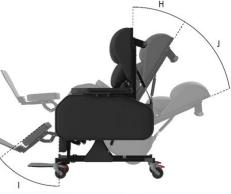
All our health fabrics are Waterproof, Anti-MRSA, Anti-bacterial, Anti-fungal, Crib 5 and bleach cleanable and all cushions and cushion covers are removable for cleaning purposes. For our full range of health fabrics please visit our website.

IPX6

Position Chair Dimensions







further details on the chair specification.

Fabric

Outside Arms and Sides





Cadet Black

Valencia Perle

Centre Contact Areas





Dartex Cornflower

Dartex Grey





Dartex Black

Dartex Sage

Shown in Cadet Black and Dartex Black











Email: service@reposefurniture.co.uk

